

LTA COMPETITION MANAGEMENT SYSTEM ONLINE LEAGUE PLANNER ADDING A COUNTY & DISTRICT LEAGUE CONTACT

Purpose

The old "club admin login" (i.e., LTASUR001) will no longer be required when using the Online League Planner. Access to the club admin area will be attached to a specific person(s), via their LTA members portal.

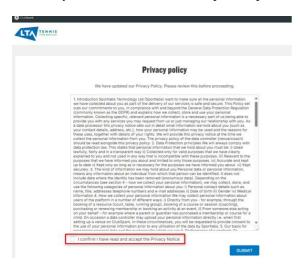
County and District League Contacts can only be assigned by Club Main Contacts via Venue Registration.

Once this person has been given the County & District League Contact role, they will have the ability to access a number of enhanced features to manage their teams within the leagues and also assign results entry rights to their

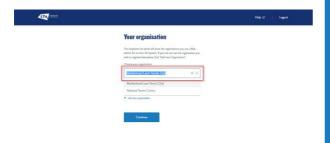
- Log into the LTA website using your username and password at <u>www.LTA.org.uk/advantage-</u> home
- Click on the circle with your initials in the top righthand corner of the screen and select Venue Registration



3. Confirm you have read the Privacy Policy.

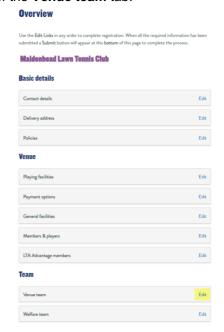


4. Click on the drop-down menu to choose your organisation and select **Continue**.

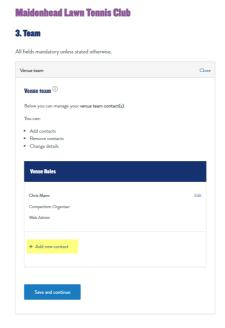


In the Registration details click View or update details

In the **Team** section click **Edit** on the right handside of the **Venue team** tab.

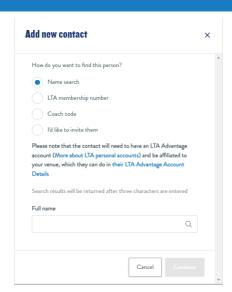


7. In the Team section you will now have the option to Add new contact. You can add the County & District League Contact role to an existing member of the team or Add new contact. You can add the County & District League Contact role to multiple people within your venue.

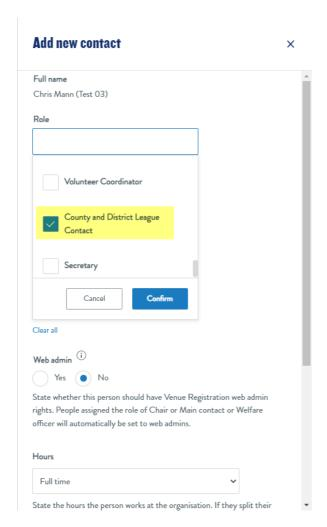




LTA COMPETITION MANAGEMENT SYSTEM ONLINE LEAGUE PLANNER ADDING A COUNTY & DISTRICT LEAGUE CONTACT



 Select the new role as County & District League Contact, click Confirm and score down to the bottom to Add Contact



9. The County & District League Contact will now appear in the Venue Team list.